#### Actis S.A.

Avenue de Catalogness 11300 Limoux France



Agrément Certificate 11/4874 Product Sheet 2

Tel: 01249 462888 Fax: 01249 446345 e-mail: solutions@insulation-actis.com website: www.insulation-actis.com

# ACTIS HCONTROL REFLEX+ AS REFLECTIVE VAPOUR CONTROL LAYER AND INSULATION

## **ACTIS HCONTROL REFLEX+ (FOR ROOFS)**

This Agrément Certificate Product Sheet<sup>(1)</sup> relates to Actis HControl Reflex+ (for roofs), for use as a reflective vapour control layer and insulation material for pitched roofs in conjunction with plasterboard, in new and existing dwellings.

(1) Hereinafter referred to as 'Certificate'.

#### **CERTIFICATION INCLUDES:**

- factors relating to compliance with Building Regulations where applicable
- factors relating to additional non-regulatory information where applicable
- independently verified technical specification
- assessment criteria and technical investigations
- design considerations
- installation guidance
- regular surveillance of production
- formal three-yearly review.

## **KEY FACTORS ASSESSED**

**Thermal performance** — the product has an emissivity of 0.05 for the outer foil and a thermal resistance of 0.25  $\text{m}^2$ ·K·W<sup>-1</sup> (see section 6).

**Condensation** — the product can provide effective control to the passage of water vapour (see section 7).

**Behaviour in relation to fire** — the product has not been classified in accordance with BS EN 13501-1 : 2018 and its use is restricted in some cases by the national Building Regulations (see section 9).

**Durability** — the product will have a life equivalent to that of the roof structure in which it is incorporated (see section 14).

The BBA has awarded this Certificate to the company named above for the product described herein. This product has been assessed by the BBA as being fit for its intended use provided it is installed, used and maintained as set out in this Certificate.

On behalf of the British Board of Agrément

Date of Second issue: 21 November 2022

Originally certificated on 29 November 2011

Hardy Giesler

Chief Executive Officer

The BBA is a UKAS accredited certification body – Number 113.

The schedule of the current scope of accreditation for product certification is available in pdf format via the UKAS link on the BBA website at www.bbacerts.co.uk

Readers MUST check the validity and latest issue number of this Agrément Certificate by either referring to the BBA website or contacting the BBA directly.

Any photographs are for illustrative purposes only, do not constitute advice and should not be relied upon.

**British Board of Agrément** 

1<sup>st</sup> Floor, Building 3 Hatters Lane, Croxley Park Watford WD18 8YG tel: 01923 665300 clientservices@bbacerts.co.uk www.bbacerts.co.uk

©2022

# Regulations

In the opinion of the BBA, Actis HControl Reflex+ (for roofs), if installed, used and maintained in accordance with this Certificate, can satisfy or contribute to satisfying the relevant requirements of the following Building Regulations (the presence of a UK map indicates that the subject is related to the Building Regulations in the region or regions of the UK depicted):



## The Building Regulations 2010 (England and Wales) (as amended)

Requirement: B4(1) External fire spread (structure)

Comment: The product is restricted by this Requirement. See section 9.1 of this

Certificate.

Requirement: B3(4) Internal fire spread (structure)

Comment: The product can contribute to satisfying this Requirement. See section 9.1 of this

Certificate.

Requirement: C2(c) Resistance to moisture

Comment: The product can contribute to satisfying this Requirement. See sections 7.1 and 7.4

of this Certificate.

Requirement: L1(a)(i) Conservation of fuel and power

Comment: The product can contribute to satisfying this Requirement, however, compensating

fabric measures will be required. See sections 6.1 and 6.2 of this Certificate.

Regulation: 7(1) Materials and workmanship

Comment: The product is acceptable. See section 14 and the *Installation* part of this

Certificate.

Regulation: 26 CO<sub>2</sub> emission rates for new buildings

Regulation: 26A Fabric energy efficiency rates for new dwellings (applicable to England only)

Regulation: 26A Primary energy consumption rates for new buildings (applicable to Wales only)

Regulation: 26B Fabric performance values for new dwellings (applicable to Wales only)

Regulation: 26C Target primary energy rates for new buildings (applicable to England only)

Comment: The product can contribute to satisfying these Regulations; however, compensating

fabric/services measures will be required. See sections 6.1 and 6.2 of this

Certificate.

# The Building (Scotland) Regulations 2004 (as amended)

Regulation: 8(1) Fitness and durability of materials and workmanship

Comment: The product can contribute to satisfying the requirements of this Regulation. See

section 14 and the *Installation* part of this Certificate.

Regulation: 9 Building standards applicable to construction

Standard: 2.4 Cavities

Comment: The product can contribute to satisfying this Standard, with reference to clause

2.4.2<sup>(1)</sup>. See sections 9.1 and 9.3 of this Certificate.

Standard: 3.15 Condensation

Comment: The product can contribute to satisfying this Standard, with reference to clauses

 $3.15.1^{(1)}$ ,  $3.15.3^{(1)}$  to  $3.15.5^{(1)}$  and  $3.15.7^{(1)}$ . See sections 7.1 and 7.5 of this

Certificate.

Standard: 6.1(b) Carbon dioxide emissions

Comment: The product can contribute to satisfying the requirements of this Standard, with

reference to clauses 6.1.1 <sup>(1)</sup> and 6.1.6<sup>(1)</sup>, however, compensating fabric and/or service measures will be required. See sections 6.1 and 6.2 of this Certificate.

Standard: 6.2 Building insulation envelope

Comment: The product can contribute to satisfying the requirements of this Standard, with

reference to clauses  $6.2.1^{(1)}$ ,  $6.2.4^{(1)}$ ,  $6.2.6^{(1)}$ ,  $6.2.7^{(1)}$ ,  $6.2.9^{(1)}$ ,  $6.2.11^{(1)}$  and  $6.2.13^{(1)}$ , however, compensating fabric measures will be required. See sections 6.1 and 6.2

of this Certificate.

Standard: 7.1(a)(b) Statement of sustainability

Comment: The product can contribute to satisfying the relevant requirements of Regulation 9,

Standards 1 to 6, and therefore will contribute to a construction achieving a bronze level of sustainability as defined in this Standard. See section 6.1 of this Certificate.

Regulation: 12 Building standards applicable to conversions

Comment: All comments given for the product under Regulation 9, Standards 1 to 6, also apply

to this Regulation, with reference to clause  $0.12.1^{(1)}$  and Schedule  $6^{(1)}$ .

(1) Technical Handbook (Domestic).

The Building Regulations (Northern Ireland) 2012 (as amended)

Regulation: 23(1)(a)(i)(iii) Fitness of materials and workmanship

Comment: **(b)(ii)** The product is acceptable. See section 14 and the Installation part of this

Certificate.

Regulation: 29 Condensation

Comment: The product can contribute to satisfying this Regulation. See section 7.1 of this

Certificate.

Regulation: 39(a)(i) Conservation measures

Comment: The product can contribute to satisfying this Regulation, however, compensating

fabric measures will be required. See sections 6.1 and 6.2 of this Certificate.

Regulation: 40(2) Target carbon dioxide emission rate

Regulation: 43B Nearly zero-energy requirements for new buildings

Comment: The product can contribute to satisfying these Regulations, however, compensating

fabric and/or service measures will be required. See sections 6.1 and 6.2 of this

Certificate.

Construction (Design and Management) Regulations 2015
Construction (Design and Management) Regulations (Northern Ireland) 2016

Information in this Certificate may assist the client, designer (including Principal Designer) and contractor (including Principal Contractor) to address their obligations under these Regulations.

See sections: 1 Description (1.2), 3 Delivery and site handling (3.3) and 9 Behaviour in relation to fire (9.8 and

9.9) of this Certificate.

## **Additional Information**

#### **NHBC Standards 2022**

In the opinion of the BBA, Actis HControl Reflex+ (for roofs), if installed, used and maintained in accordance with this Certificate, can satisfy or contribute to satisfying the relevant requirements in relation to *NHBC Standards*, Chapter 7.2 Pitched Roofs.

## **UKCA** marking

The Certificate holder has taken the responsibility of UKCA marking the product, in accordance with Designated Standard BS EN 13984: 2013 for its vapour control layer property.

## **CE** marking

The Certificate holder has taken the responsibility of CE marking the product, in accordance with harmonised European Standard EN 13984: 2013 for its vapour control layer property.

## **Technical Specification**

# 1 Description

- 1.1 Actis HControl Reflex+ (for roofs) is a reflective water vapour control layer (VCL) which also enhances the thermal resistance of unventilated air gaps adjacent to it. It can also be used as an air barrier (see section 10). The product consists of three separate elements: two reinforced aluminised coated films and one polyester fibre wadding.
- 1.2 The nominal characteristics of the product are shown in Table 1.

Table 1 Nominal characteristics	
Characteristic (unit)	Value
Nominal thickness (mm)	8.5
Nominal weight (g·m <sup>-2</sup> )	335
Roll length (m)	12.5 and 31.25
Width (mm)	1600
Area (m²)	20 and 50

- 1.3 The Certificate holder recommends the following ancillary items for use with the product, but these materials have not been assessed by the BBA and are outside the scope of this Certificate:
- pre-treated timber battens
- staples and/or nails
- additional insulation materials
- Actis Isodhesif Tape
- plasterboard
- cavity barriers.

### 2 Manufacture

2.1 The outer layers of the product consist of non-woven polyester fabric adhesively laminated to a low emissivity foil film, coated to protect the reflective surface. The layers of foil/polyester wadding/foil are fastened together by three strips of glue, one on each edge and one in the centre.

- 2.2 As part of the assessment and ongoing surveillance of product quality, the BBA has:
- agreed with the manufacturer the quality control procedures and product testing to be undertaken
- assessed and agreed the quality control operated over batches of incoming materials
- monitored the production process and verified that it is in accordance with the documented process
- evaluated the process for management of nonconformities
- checked that equipment has been properly tested and calibrated
- undertaken to carry out the above measures on a regular basis through a surveillance process, to verify that the specifications and quality control operated by the manufacturer are being maintained.

## 3 Delivery and site handling

- 3.1 The product is wrapped in plastic packaging and delivered to site as rolls on pallets. Each roll is labelled with the product name and its type, weight and dimensions and the names of the manufacturer and Certificate holder.
- 3.2 The product should be stored in clean, dry conditions, preferably under cover and not in direct sunlight. Care must be taken to store the product away from solvents. The product must not be used if allowed to get wet or if damaged.
- 3.3 The product must not come into contact with naked flames or other ignition sources.
- 3.4 On site, to ensure maximum performance of the product when installed, precautions must be taken to protect it from mud and dirt.

## **Assessment and Technical Investigations**

The following is a summary of the assessment and technical investigations carried out on Actis HControl Reflex+ (for roofs).

#### **Design Considerations**

#### 4 General

- 4.1 Actis HControl Reflex+ (for roofs) is satisfactory for use as a flexible insulation used in conjunction with other insulation materials to reduce the thermal transmittance (U value) in new or existing domestic pitched roofs. When installed under the rafters, the product can perform as a VCL in the roof system (see section 7.4).
- 4.2 The product is for use in constructions where the ceiling follows the pitch of the roof and encloses a habitable space.
- 4.3 Care must be taken to ensure that the product is covered after installation, as it must not be exposed to rain.
- 4.4 Care must be taken to ensure that the product does not come into contact with heat sources greater than 80°C.
- 4.5 Roof tiles or slates are installed on pitched roofs in accordance with BS 5534: 2018.
- 4.6 Penetration of the product by services should be kept to a minimum, to limit possible penetration by water vapour.

## 5 Practicability of installation

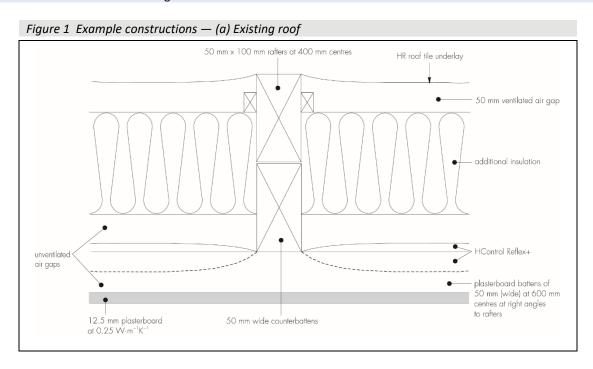
The product is designed to be installed by a competent builder, or a contractor, experienced with this type of product.

## 6 Thermal performance



6.1 Calculations of thermal transmittance (U value) should be carried out in accordance with BS EN ISO 6946: 2017 and BRE Report BR 443: 2019 using the following values:

- 0.25 m<sup>2</sup>·K·W<sup>-1</sup> thermal resistance value for Actis HControl Reflex+ (for roofs) (8.5 mm thick) with no air gaps either side
- 0.05 outer surface emissivity
- 0.45<sup>(1)</sup> m<sup>2</sup>·K·W<sup>-1</sup> thermal resistance value of an air cavity adjacent to the product ≥ 13 mm thick (upward heat flow)
- 0.00 m²·K·W⁻¹ thermal resistance<sup>(2)</sup> value for the product when compressed between rafters and battens.
- (1) Unventilated cavity with a width and length at least 10 times the thickness and one high emissivity surface.
- (2) This is a default value. For guidance on U value calculations refer to BBA Information Bulletin No 3.
- 6.2 The U value of a completed element will depend largely on the thickness and conductivity of the additional insulation used and the extent and arrangement of timber bridging. Example pitched roof constructions are shown in Figures 1a and 1b and the resulting U values are shown in Table 2.



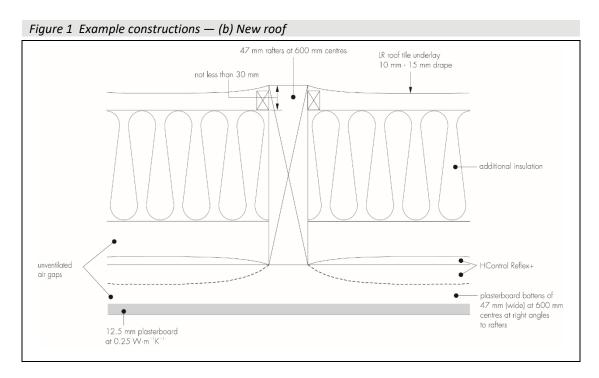


Table 2 U values for pitched roof construction					
Construction	Total rafter depth (mm)	Batten depth (mm)	Additional insulation thickness <sup>(1)</sup> (mm)	U value (W·m <sup>-2</sup> ·K <sup>-1</sup> ) <sup>(2)</sup>	
Existing roof Figure 1(a)	200	25	125 phenolic	0.18	
New roof Figure 1(b)	200	25	145 phenolic	0.14	

- (1) Phenolic insulation (conductivity 0.020 W·m<sup>-1</sup>·K<sup>-1</sup> and emissivity 0.2, thickness rounded to nearest 5 mm).
- (2) Assumes  $\Phi\Delta U_{\rm g}$  = 0, ie no gaps exceeding 5 mm width penetrating the insulation layer.

#### **Junctions**

6.3 Care must be taken in the overall design and construction of junctions with other elements and openings to minimise thermal bridges and air infiltration. Detailed guidance can be found in the documents supporting the national Building Regulations.

#### 7 Condensation

#### Interstitial condensation



- 7.1 Roofs incorporating the product will adequately limit the risk of interstitial condensation when designed and constructed in accordance with BS 5250: 2021 (Sections 12 and 13), BRE Report BR 262: 2002, and all laps and joints are adequately sealed. The products water vapour resistance may be taken as 600 MN·s·g-1.
- 7.2 The risk of interstitial condensation is greatest when the building is drying out after construction. Guidance on preventing condensation from this and other sources is given in BRE Digest DG 369: 1992 and BRE Report BR 262: 2002.
- 7.3 When using this type of product, due consideration must be taken of the overall installation to minimise perforations by services, eg light switches and power outlets, and the joints at ceiling and skirting level must be well sealed.

#### Surface condensation



7.4 In England and Wales, roofs incorporating the product will adequately limit the risk of surface condensation when the thermal transmittance (U value) does not exceed 0.35 W·m<sup>-2</sup>·K<sup>-1</sup> at any point and the junctions with walls are designed in accordance with the guidance referred to in section 6.3 of this Certificate.



7.5 In Scotland, roofs will adequately limit the risk of surface condensation when the thermal transmittance (U value) does not exceed 1.2 W·m-<sup>2</sup>·K-<sup>1</sup> at any point. Guidance may be obtained from BS 5250: 2021 (see section 12) and BRE Report BR 262: 2002 and section 6.3 of this Certificate.

#### 8 Infestation

The use of the product does not in itself promote infestation. The creation of voids may provide habitation for insects or rodents in areas already infested. Care should be taken to ensure that, wherever possible, all voids are sealed as any infestation may be difficult to eradicate. There is no food value in the materials used.

## 9 Behaviour in relation to fire



9.1 The Certificate holder has not declared a reaction to fire classification for the product in accordance with BS EN 13501-1: 2018. Where the product forms the face of a cavity, the spacing of cavity barriers is restricted by the documents supporting the national Building Regulations.



9.2 In England, Wales and Northern Ireland, the product, when used in pitches of greater than 70°, should not be used on buildings that have a storey at least 18 m above ground level.



9.3 In Scotland, the product does not achieve the minimum Class F reaction to fire classification to BS EN 13501-1: 2018 required by Technical Handbook (Domestic), clause 2.4.2, so designers should seek guidance on the proposed use of the product from the relevant building control body.

- 9.4 Designers should refer to the relevant national Building Regulation guidance for detailed conditions of use, particularly in respect of requirements for substrate fire performance and combustibility limitations for other materials and components used in the overall roof construction, for example, thermal insulation.
- 9.5 The product must not be carried over junctions between roofs and walls required to provide a minimum period of fire resistance. The continuity of fire resistance must be maintained, as described in the national Building Regulations.
- 9.6 When the product is installed with other additional insulation or other materials, the fire properties of these materials must be taken into consideration.
- 9.7 The product will melt and shrink away from heat, but will burn in the presence of a naked flame. When used unsupported, there is a risk that fire can spread if it is accidentally ignited during maintenance works, eg by a roofer's or plumber's torch. Care should be taken during building and maintenance to avoid the material being ignited.

## 10 Air leakage

- 10.1 When the product was tested to BS EN 12114: 2000 with a positive pressure of 100 Pa, no airflow was detected and hence it was found to be airtight.
- 10.2 When used as a VCL and an air barrier, the product's effectiveness is reliant on the careful sealing of the laps, joints, perimeters and penetrations, in accordance with the Certificate holder's instructions.
- 10.3 The airtightness of the building will also be dependent on the performance of the other building elements.

## 11 De-rating of electrical cables

As with other insulation products, it may be necessary in some cases to de-rate electrical cables buried in insulation. BS 7671: 2018 suggests that, where wiring is completely surrounded by insulation, it may need to be de-rated to as low as half its free air current carrying capacity. Guidance should be sought from a qualified electrician.

## 12 Proximity of flues and appliances

Detailed guidance can be found in the documents supporting the national Building Regulations for the provisions that are applicable when the product is installed in close proximity to certain flue pipes and/or heat-producing appliances.

#### 13 Maintenance

As the product is confined within a roof structure and has suitable durability (see section 14), maintenance is not required.

## 14 Durability



The product will have a life equivalent to that of the roof structure in which it is incorporated

#### Installation

## 15 General

- 15.1 The design data given in this Certificate are based on the assumption that construction and fastening methods and other details given in this Certificate are followed, as well as the Certificate holder's Installation Instructions.
- 15.2 The product, when acting as a reflective VCL, is installed from inside the room. It should be installed and fixed either horizontally or vertically as shown in Figures 2 and 3 according to Certificate holder's instructions.




15.3 When allowed by the span between supports, vertical installation is the preferred method. Installation should only be performed on an element which is weathertight and dry.

15.4 All VCL joints should have an overlap of at least 50 mm.



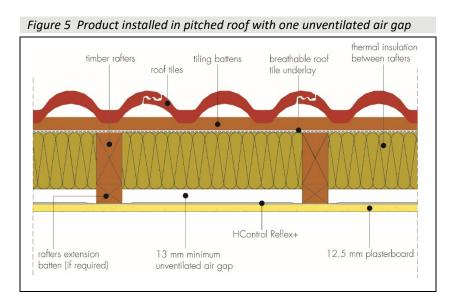
15.5 The product is fastened with corrosion-resistant nails or staples with a minimum length of 10 mm. Maximum nail or staple distance along the edges is 100 mm. After fixing, the overlaps are covered with Actis Isodhesif Tape, as shown in Figure 4.



- 15.6 The installation of the joints around openings such as roof windows and ventilation pipes should be completed with adhesive tape to maximise the vapour tightness of the VCL. Particular attention should be paid to the fastening of penetrations through the product acting as a VCL.
- 15.7 In the case of horizontal installation, using intermediate supports between rafters should be used. The product is nailed or stapled every 500 mm on the intermediate support. After the product is nailed or stapled into position, any overlaps must be covered with Actis Isodhesif Tape, so that the nails or staples are covered to maximise airtightness.
- 15.8 For best results, the overlaps should be nailed or stapled after removing the external film from the edge. Once fixed into position, the external film is repositioned on to the stapling area and covered with Actis Isodhesif Tape (see Figure 4).

#### 16 Procedure

- 16.1 The product is laid under the rafters or the battens and fixed using corrosion-resistant nails or staples. The product should be installed with two unventilated air gaps as shown in Figures 1(a) and 1(b).
- 16.2 In situations where an existing insulation already fills the rafter depth, the product can be installed on counter battens with only one unventilated air gap as shown in Figure 5.



Page 11 of 14

16.3 The product is then covered with plasterboard, which is fixed to the battens.

# Technical Investigations

#### 17 Tests

Test were carried out by the BBA on the outer surfaces of Actis HControl Reflex+ (for roofs) to determine emissivity before and after ageing.

## 18 Investigations

18.1 The following investigations were carried out on the product, based on independent test data and BBA analysis, to determine:

- dimensions
- watertightness
- air permeability
- water vapour resistance
- tensile strength
- elongation
- · resistance to tearing
- resistance to impact
- joint strength
- water vapour resistance after ageing
- · core thermal resistance
- emissivity
- durability checks after ageing
- calculation of thermal resistance of air gaps adjacent to the product in its different applications
- U value calculations and condensation risk analysis.

18.2 The manufacturing process was evaluated, including the methods adopted for quality control, and details were obtained of the quality and composition of the materials used.

# **Bibliography**

BRE Digest DG 369: 1992 Interstitial condensation and fabric degradation

BRE Report BR 262: 2002 Thermal insulation: avoiding risks

BRE Report BR 443 : 2019 Conventions for U-value calculations

BS 5250 : 2021 Management of moisture in buildings — Code of practice

BS 5534: 2018 + A1: 2020 Slating and tiling for pitched roofs and vertical cladding — Code of practice

BS 7671: 2018 + A1: 2020 Requirements for electrical installations — IET Wiring Regulations — Seventeenth Edition

BS EN 12114 : 2000 Thermal performance of buildings — Air permeability of building components and building elements — Laboratory test method

BS EN 13501-1 : 2018 Fire classification of construction products and building elements — Classification using test data from reaction fire tests

BS EN 13984 : 2013 Flexible sheets for waterproofing — Plastic and rubber vapour control layers — Definitions and characteristics

BS EN ISO 6946 : 2017 Building components and building elements — Thermal resistance and thermal transmittance — Calculation method

## **Conditions of Certification**

#### 19 Conditions

#### 19.1 This Certificate:

- relates only to the product/system that is named and described on the front page
- is issued only to the company, firm, organisation or person named on the front page no other company, firm, organisation or person may hold or claim that this Certificate has been issued to them
- is valid only within the UK
- has to be read, considered and used as a whole document it may be misleading and will be incomplete to be selective
- is copyright of the BBA
- is subject to English Law.

19.2 Publications, documents, specifications, legislation, regulations, standards and the like referenced in this Certificate are those that were current and/or deemed relevant by the BBA at the date of issue or reissue of this Certificate.

19.3 This Certificate will remain valid for an unlimited period provided that the product/system and its manufacture and/or fabrication, including all related and relevant parts and processes thereof:

- are maintained at or above the levels which have been assessed and found to be satisfactory by the BBA
- continue to be checked as and when deemed appropriate by the BBA under arrangements that it will determine
- are reviewed by the BBA as and when it considers appropriate.

19.4 The BBA has used due skill, care and diligence in preparing this Certificate, but no warranty is provided.

19.5 In issuing this Certificate the BBA is not responsible and is excluded from any liability to any company, firm, organisation or person, for any matters arising directly or indirectly from:

- the presence or absence of any patent, intellectual property or similar rights subsisting in the product/system or any other product/system
- the right of the Certificate holder to manufacture, supply, install, maintain or market the product/system
- actual installations of the product/system, including their nature, design, methods, performance, workmanship and maintenance
- any works and constructions in which the product/system is installed, including their nature, design, methods, performance, workmanship and maintenance
- any loss or damage, including personal injury, howsoever caused by the product/system, including its manufacture, supply, installation, use, maintenance and removal
- any claims by the manufacturer relating to CE marking.

19.6 Any information relating to the manufacture, supply, installation, use, maintenance and removal of this product/system which is contained or referred to in this Certificate is the minimum required to be met when the product/system is manufactured, supplied, installed, used, maintained and removed. It does not purport in any way to restate the requirements of the Health and Safety at Work etc. Act 1974, or of any other statutory, common law or other duty which may exist at the date of issue or reissue of this Certificate; nor is conformity with such information to be taken as satisfying the requirements of the 1974 Act or of any statutory, common law or other duty of care.